POSITION STATEMENT 2018 AND ANNUAL PERFORMANCE REPORT



















Introduction - The New Forest

The New Forest is an area of southern England which includes one of the largest remaining tracts of unenclosed pasture land, heathland and forest in the heavily populated south east of England. It covers south-west Hampshire and extends into south-east Wiltshire and towards east Dorset. It is a unique place of ancient history, fascinating wildlife and stunning beauty and was established as a royal hunting preserve.

The local government administrative area of New Forest District Council (290 square miles) includes the New Forest National Park (206 square miles). Within the district there are 145 square miles of Crown land, managed by the Forestry Commission.

The New Forest is a working forest that has prospered for nearly 1000 years. Many of the agricultural practices conceded by the Crown in historical times to local people are still retained. The most significant of these is the depasturing

of ponies, cattle, pigs and donkeys in the open forest by authorised local inhabitants known as Commoners. These unique agricultural commoning practices are administered by the Verderers.

The district council was created on 1 April 1974 and was a merger of the borough of Lymington, New Forest Rural District and part of Ringwood and Fordingbridge Rural District. The district is one of the most populated in England (179,236) not to be a unitary authority and within its boundaries there are 37 active Town and Parish Councils. Hampshire County Council are responsible for upper tier services.

Operating within the heart of the district council area is the National Park Authority established in 2005. The National Park is the planning authority for its area. In other service areas there are shared responsibilities and close collaborative working with the district council. Approximately 70% of the

population of the district live in the New Forest District Council authority area in a number of medium sized towns. To the south and east of the district border there lies 40 miles of coastline.

The broad range of organisations and community groups that exist means that the council works collaboratively with and in the community to deliver solutions.

The New Forest is home to the third largest economy in Hampshire, with a total Gross Value Added of £4.4bn. The district contains over 9,000 businesses in total, which is more than any other local authority in Hampshire, include the cities of Southampton and Portsmouth. 85% of businesses in the district are micro in size employing fewer than 10 people. Self-employment is relatively high at over 19% and unemployment is consistently lower than in the rest of the country. Leisure, tourism and marine along with their associated supply chains

are significant employment and economic sectors within the district. The council works closely with the New Forest Business Partnership and 'Helping local business grow' is a priority.

Average earnings are low with 60% of the working population earning less than the UK average. This, and the high average house price, results in significant cross commuting between those who work in the forest but can't afford to live there, and those who can afford to live within the district but work elsewhere. The district council is located between the two major conurbations of Southampton and Bournemouth.

The very special nature of the New Forest makes it an extremely attractive place to live; both for those in work and those wishing to retire (28.5% of the population is over 65). Housing development is made more difficult by many of the environmental constraints of the area.

New Forest District Council

Housing, and particularly affordable housing for local people is a particular issue in the district. The district council manages its own housing stock (5,021 properties) and there are in excess of 3,000 people on the housing waiting list.

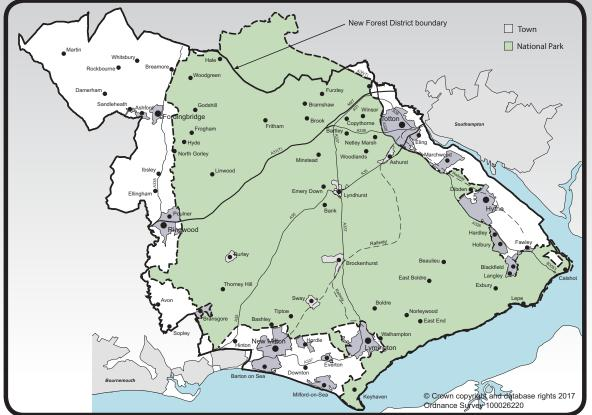
The New Forest district local plan review provides the opportunity to shape the district over the next twenty years and this will be an important process for the council to complete. Early indications are that not all identified housing need will be met. There are opportunities for a significant change, particularly in the Totton and Waterside area.

The vast majority of services are provided by in house teams. This includes the operation of five high quality Health & Leisure Centres, a Housing Services Building Works team as well as Refuse and Recycling, Grounds Maintenance and Street Scene. The council employs 759 FTEs with a small number of services provided by third parties or through shared service arrangements.

The council's assets consist of five Health and Leisure Centres, two depots, two administrative offices and a number of local town and amenity car parks. Other than these primarily operational assets, the council owns few investment opportunities.

In May 2015 the council's new Conservative administration won 58 out of 60 seats at the district council election. They set about aligning their manifesto pledges to the council's <u>Corporate Plan</u> (<u>March 2016</u>) with their priorities to secure a better future for the community. The priorities are:

- · Helping local business to grow
- More homes for local people
- Service outcomes for the community
- Protecting the local character of our place



These priorities were underpinned by:

- · Living within our means
- · Working with others to achieve more

In the last two years significant change has taken place within the senior management of the organisation and in the way in which the council goes about its business as the council has set about rebalancing its expenditure and income in light of the significant reduction in central government funding. During this period services have maintained a consistent level of delivery. There is recognition that despite these changes the organisation needs to ensure that it has the capacity to deliver on its priorities.

Our performance highlights 2017/18

New Forest District Council remains committed to delivering the priorities set out in the 2016-2020 Corporate Plan: Helping local business grow, More homes for local people, Service outcomes for the community, Protecting the local character of our place, Working with others to achieve more and Living within our means.

Our Economic Development Service continues to work with a variety of partners to deliver a range of information and advice, and has organised and led 32 events during 2017/18. Examples include providing specific workshops on GDPR legislations, dedicated 1-1 business clinics and a seminar on

securing purchasing opportunities with the District Council.

We rehoused 389 households from the home search register in 2017/18. However, there are still over 3,000 applicants on the register seeking council housing which we will continue to work hard to address.

We have been involved in a number of projects to assist the wellbeing of our community. We have been involved in a number of projects to assist the well-being of our community. This has included targeting high levels of childhood obesity, and introducing activities to help relieve the symptoms of dementia.

Work to deliver the Hurst Spit defence project alongside the Environmental Agency has continued and the coastal protection scheme is set to benefit communities in the local area.

£218,020 in grants was approved this year for 15 local not-for-profit and voluntary groups as part of the community grants scheme. We also continued to work with local charities, including donating IT equipment we no longer use to the local homeless charity "Jamie's Computers".

Net Savings and improved income generation totalling £1.377m have absorbed pay and price increases across the Portfolios totalling

some £1.130m, and have also made an important contribution towards offsetting the reductions in government resources. The residual required increase in Council Funding has been achieved by an increase in Council Tax.

UNDERSTANDING OF THE LOCAL PLACE AND PRIORITY SETTING

Average earnings (full time) in the New Forest are £667 per week

People make 13.5m day trips to the New Forest each year generating £120m and supporting more than 2,500 jobs

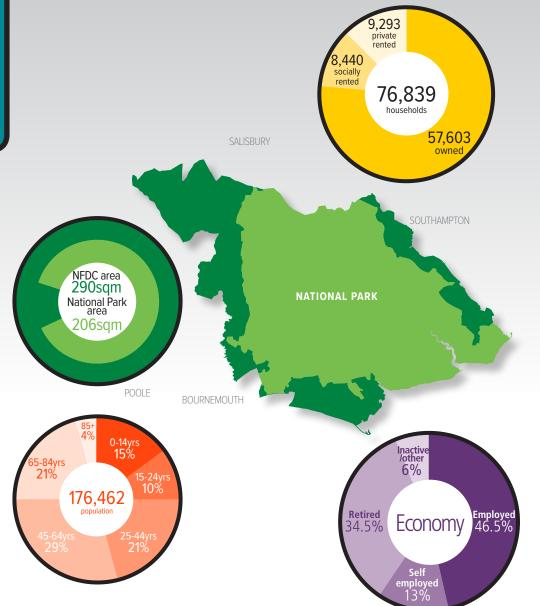
9,000 businesses

We receive 165 homelessness applications a year and prevent 282 other households from becoming homeless

5,021 council houses

142,234 district residents are eligible to vote

9,000 households are supported with housing benefit and/or council tax reduction





Leisure, tourism and marine are significant employment sectors within the district. We work closely with the New Forest Business Partnership and the New Forest Tourism Association to boost the economic viability of the area.



We grant planning permission to over 1,000 planning applications for new dwellings per year, and around 284 new homes are built here every year, 62 of them being affordable new homes. With over 3,000 people on the Homesearch register, 'more homes for local people' is one of our key priorities.



We provide over 100 local services that our residents value, including refuse, street cleaning, benefits, health and leisure, and housing advice. We regularly review our services to understand how we can improve and what our customers want.



We recognise the area's unique qualities and characteristics - our Local Plan shapes development in the area, and we work to keep the area a clean, green, and safe place. NFDC is responsible for areas outside the National Park, and outside Forestry Commission Crown Lands.



We have a role to play in protecting and improving the New Forest. We know that we can't realise our ambitions in isolation and work closely with the National Park Authority, the Forestry Commission, town and parish councils, local businesses, and numerous local groups.



We continually review activities and services to identify opportunities for savings and opportunities to generate income to address significant reductions in government funding, whilst at the same time maintaining services that are important to our customers.

HELPING LOCAL BUSINESS GROW

Our Economic Development Service continues to work with a variety of partners to deliver a range of information and advice, and has organised and led 32 events during 2017/18. Examples include providing specific workshops on GDPR legislations, dedicated 1-1 business clinics and a seminar on securing purchasing opportunities with the District Council.

We were involved in the New Forest Partnership Awards, and the New Forest Brilliance in Business Awards 2017, celebrating businesses that achieve outstanding results which benefit their workforce, their local community and the New Forest economy as a whole. The overall winner of the awards were Cyclexperience in Brockenhurst, who play an important part in the local economy by not only providing significant seasonal employment, but also in ensuring that users of the cycle hire service use other local, independent businesses and respect the natural forest that they are visiting.

Our specialist team launched a free business advice service for New Forest businesses in July, providing bespoke information on areas such as grants, planning, regulations and business growth.

We continue to see benefits of our partnership with Creative England to encourage filming in the district, with around a dozen documentaries filmed in the area this year. Fawley Power Station was used as part of the set for the most recent Star Wars film, generating an additional £1 million in the local economy during filming.

We rehoused 389 households from the home search register in 2017/18. However, there are still over 3,000 applicants on the register seeking council housing which we will continue to work hard to address.

The Local Plan continues to be developed and refined and will be published for wider consultation in the Summer of 2018. It will include proposals for 10,000 new houses in the district over the next 20 years.

284 additional homes were built this year, with 62 of these being affordable. Our Housing Strategy aims to improve availability of genuinely affordable homes, and identifies a range of ways in which the council will enhance housing options available and the supply of affordable housing for the benefit of local people. The council, in its capacity as housing authority, acquired a further 16 homes for social rent during 17/18.

We have also been awarded almost £1 million of Community Housing Funds (CHF), part of a national scheme for areas where second home ownership is high. This will allow the council to promote and assist the development of community housing schemes in the future, which could include co-operatives, co-housing, self-build and Community Land trusts.

MORE HOMES FOR LOCAL PEOPLE

SERVICE OUTCOMES FOR THE COMMUNITY

We have been involved in a number of projects to assist the **Wellbeing of our community**. We have been involved in a number of projects to assist the well-being of our community. This has included targeting high levels of childhood obesity, and introducing activities to help relieve the symptoms of dementia.

In total, over 10 million waste and recycling collections were made during the year, with only 0.06% reported as missed. Two new public conveniences have been rebuilt at New Milton and Lymington which continue to be well-received within the local communities.

The annual community litter pick was once again supported by volunteers over several weekends.

We launched the Eat Out, Eat Well public health scheme in July, and continued to carry out regular food hygiene inspections across the district which provides reassurance to both residents and visitors when eating out.

Our Health and Leisure centre membership has increased from 7,616 up to 8,208 over the course of the year. Our Ringwood centre was reopened following significant investment in the facility, and we also launched a new "New Forest Health & Leisure" app which enables users to book classes quickly and access a host of information.

PROTECTING THE LOCAL CHARACTER OF OUR PLACE

Work to deliver the Hurst Spit defence project alongside the Environmental Agency has continued and the **Coastal protection**Scheme is set to benefit communities in the local area.

We continue to work hard to remove abandoned vehicles, with **54** being removed this year compared to 60 last year, and 26 in 2015/16.

Our Milford-on-Sea beach huts and seafront improvement scheme was completed in time for Summer 2017. The innovative design and engineering behind the scheme has been recognised in a series of prestigious awards throughout the course of the year.

King George V Recreation Ground was enhanced to include new footpaths, improved drainage and a bespoke dog activity area. The dog park is part of our "Greenway" project and this is the first of many similar projects that will improve dog walking facilities across the district.

With our support, The Eling Tide Mill experience reopened in April 2018 after a major refurbishment project. This included installing new footpaths and wooden boardwalks and improving access to open spaces around Bartley Water and Goatee Beach.

£218,020 in grants was approved this year for 15 local not-for-profit and voluntary groups as part of the community grants scheme. We also continued to work with local charities, including donating IT equipment we no longer use to the local homeless charity "Jamie's Computers".

We support the **Forest Arts Forum**, which allows organisations such as hArt, CODA, Forest Arts and Forest Forge to use the arts to tackle issues such as social isolation and bullying. We continue to undertake a national pilot with **Sport England** – the "Social Prescribing" project to explore the benefits of basing Active Lifestyle Officers in GP surgeries targeting hard to reach patients.

Alongside other public sector organisations, we participated in "Our Day" on 21 November, a national tweetathon to highlight public services. We posted nearly 100 tweets about our staff and services, achieving a Twitter reach of a staggering 749,000 people.

We have an ongoing partnership with the National Parks Authority and Forestry Commission and work together on initiatives such as litter picking, and were recently involved in a multi-agency approach to improve safety and licencing of local vehicles. We are also collaborating with our partners in order to contribute to the New Forest National Park partnership plan.

WORKING WITH OTHERS TO ACHIEVE MORE

LIVING WITHIN OUR MEANS

Net Savings and improved income generation totalling £1.377m have absorbed pay and price increases across the Portfolios totalling some £1.130m, and have also made an important contribution towards offsetting the reductions in government resources. The residual required increase in Council Funding has been achieved by an increase in Council Tax.

Our draft Residential Property Asset Investment strategy was approved by full council in December 2017, which will give us the opportunity to purchase residential properties and become a private sector landlord with the benefit of a proven track record in rental property management.

The undertaking of several service reviews, additional income generation, and a review of our asset maintenance and replacement programme resulted in overall savings during the year against the original 2017/18 revenue budget.

We have continued to deliver our services alongside a reduction in headcount equivalent to 21 full time posts over the past year, representing 2.7% of the workforce.

FINANCIAL PLANNING AND VIABILITY

Current position

The Council's net worth increased by £2.551m in 2017/18.

Usable Reserves grew by £1.1m at the end of 2017/8, to **£53.5m**. The Treasury Management Strategy allows for up to £40m to be invested long term.

The Capital Programme for 2017/18 totalled £23.237m, including major repairs to the council's housing stock, new homes, the replacement of vehicles and plant, the Eling Experience project and the first investment property purchase for several years, in line with the strategy adopted in February 2017.

Treasury Investment income grew to £820,000, £150,000 up on 2016/17.

2022 position

Predicted budget deficit of £2m



2014/15 2015/16 2016/17 2017/18 2018/19 Council Tax per Band D - £ 155.76 158.36 163.36 168.36 155.76 Annual % change 0.0% 0.0% 1.7% 3.2% 3.1%

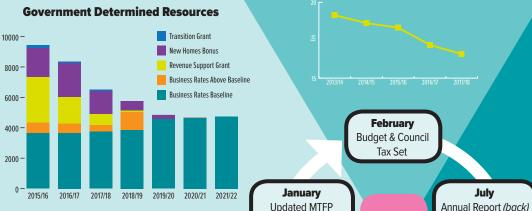
General fund budget - £m

July

Initial MTFP (forward)

August

Financial Monitoring



Updated MTFP

November

Financial Monitoring

Summary Usable Reserves 31/03/18 HRA £'000 Working Balance 3.000 1.000 Earmarked 2.686 Capital Programme 12,409

Summary Balance Sheet 31/03/18

Council Dwellings

Investment Properties

Other Long Term Assets

Other Long Term Liabilities

Other PPE

Current Assets

Current Liabilities

HRA Settlement

Usable Reserves

Unusable Reserves

Total Assets

Net Assets

£'000

78.769

4,695

22,744

52,362

(20,118)

525,222

(139,808)

(99,352)265,944

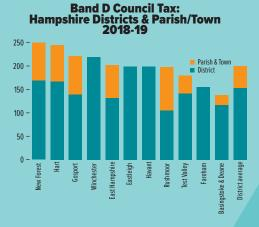
53.533

212,411

265,944

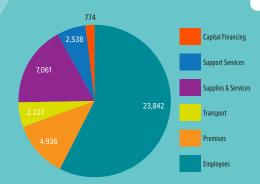
366.652

Total £'000 4.000 23.157 25.843 12.409 Capital Receipts 1,092 4,823 5,915 19,187 28,980 48,167 CIL / DC's 5.366 53,533



October Updated MTFP

Budgeted Expenditure 2018/19 £'000 (Exc. Housing Bens)



	Savings	New Req.	Rephasing	Total
	£'000	£'000	£'000	£'000
Original Budget April 2017/18				16,587
/ariations agreed in August	-499	567	1,146	1,214
ransfer from Reserves in August		-150	-1,146	-1,296
/ariations agreed in November	-392	25	-416	-783
ransfer to Reserves in Novembe	er		416	416
/ariations agreed in April	-1,430	301	-438	-1,567
ransfer to Reserves in April	337		438	775
Jpdated Budget 2017/18	-1,984	743	0	15,346

October Budget Task & Finish Group

September Corporate Overview Panel

CAPACITY TO DELIVER

Current position

Staff turnover 7.7%

77% of vacancies are filled first time

7 apprentices and **17** management development apprenticeships

Training spend per employee £296

Organisational strategy

Future position 2022

Aligning future organisation with delivery of the COrporate plan

Increased partnering and collaboration with others to reduce costs and transform service delivery

Continuing on our path to act more business-like with targeted additional income generation

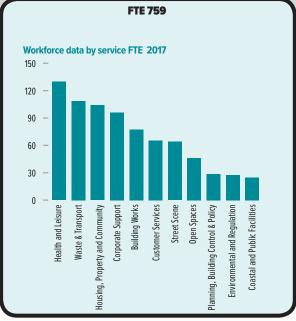
Aiming to maximise income from local government finance reform

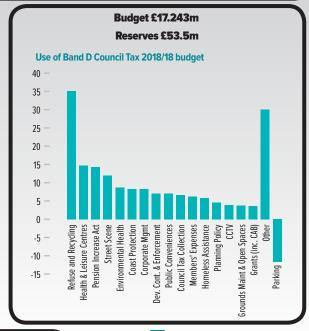
Encouraging Smarter working and the use of digital interaction, transforming our approach to customer services

Challenges

- With further reductions in funding, what are our arrangements to deliver with less?
- **2** Can the organisation sustain capability and capacity with its existing workforce?
- **3** Are arrangements in place to support future smarter working?

Organisation 2017/18







Technology Risk/Opportunity

Customer Expectations



Organisation 2022

FTEs less than 780 Varied mix of service delivery Budget requirement 10% less









ORGANISATIONAL LEADERSHIP AND GOVERNANCE

Member Task & Finish Groups
report to overview & scrutiny on
significant projects and processes
Budget (annually) CCTV
Coastal Customer Leisure
Review Citizens Advice
Community Grants (annually)
Waste Management
Strategy

Communications

Regular Chief Executive messages to all staff, staff briefings, communications bulletins

Important documents and links

Strategic Risk Register

Annual Governance Statement

Constitution

Medium Term Financial Plan

Annual Audit Letter

Organisational Strategy

Organisational Structure

Democratic Structure

MANAGEMENT STRUCTURE

Chief Executive

Bob Jackson

Executive Heads

Colin Read – Operations and Deputy Chief Executive

Grainne O'Rourke – Governance & Regulation, Planning &
Housing (Monitoring Officer)

Manjit Sandhu - Resources

Head of Finance

Alan Bethune

Service Managers

Steve Jones (Open Spaces)

Steve Cook (Building & Coastal Services)

Rob Lane (Street Scene)

Chris Noble (Waste & Transport)

Joanne McClay (Environmental & Regulation)

Ritchie Thomson (Building Works)

David Groom (Planning)

Louise Evans (Policy & Strategy)

Rosemary Rutins (Democratic & Member Support)

Andrew Kinghorn (Legal)

Andrew Smith (Estates & Valuation)

Brian Byrne (Estates Mgmt & Support)

Richard Knott (Housing Options)

Joanne Bailey (Health & Leisure)

Rebecca Drummond (Community & Customer Engagement)

Heleana Aylett (Human Resources)

Rob Beere (ICT)

Ryan Stevens (Revenue & Benefits)

DEMOCRATIC STRUCTURE

Council 60 members

Cabinet

Overview & Scrutiny Corporate Overview &

Committees

Leader and Corporate Affairs

Cllr Barry Rickman

Scrutiny Panel
Chairman:

Cllr Mark Steele

Appeals
Chairman:
Cllr Alan Alvey

Deputy Leader and Portfolio Holder Planning & Infrastructure

Cllr Edward Heron

Community Overview & Scrutiny Panel
Chairman:

Cllr Geoffrey Blunden

Audit
Chairman:
Cllr Alan O'Sullivan

Employee Engagement

Panel

Chairman:

Cllr Barry Rickman

Portfolio Holder Housing Services Cllr Jill Cleary

Portfolio Holder

Community Affairs

Cllr Diane Andrews

Environment Overview & Scrutiny Panel Chairman:

Chairman: Cllr Steve Rippon Swayne

Housing Overview & Scrutiny Panel

Chairman: Cllr Steve Davies General Purposes & Licensing Chairman:

Cllr Steve Clarke

Portfolio Holder
Finance, Corporate Services
& Improvement
Cllr Jeremy Heron

Informal Engagement Cabinet/EMT

Groups

Member Task & Finish Groups Planning
Chairman:
Cllr Bill Andrews

Portfolio Holder Leisure & Wellbeing Cllr James Binns

Portfolio Holder Environment & Regulatory Services

Cllr Alison Hoare

Portfolio Holder Local Economic Dev, Property & Innovation Cllr Michael Harris

LEADERSHIP OF PLACE

PARTNERSHIP ARRANGEMENTS

Provided to
HR (NPA) Audit (Dorset
Partnership) Customer
Services (Hythe PC) Traffic
Management (HCC) Grounds
Maintenance (various)

Provided from

Treasury Management (HCC)
Customer Services (Totton TC,

Fordingbridge PC, Fawley PC)

Planning Trees and Conservation (NPA)

Private/public

Dibden Golf Centre

Shared projects

Based at the **<u>Channel coastal</u>**

observatory we are the lead authority for regional coastal monitoring. Directly managing the south east region and co-ordinating the entire English coastline (six regions) including funding bids of £23 million to 2021. Key partners include

Environment Agency, Canterbury, Worthing & and Havant councils to deliver the programme.

NPA Partnership Plan

Ringwood Gateway

Community Grants awarded £218.020

Redevelopment and refurbishment of Eling Tidemill with Heritage Lottery Funding in partnership with Totton &

Eling TC totalling £2 million
Government partnerships

Government partnerships
Disabled facility grant
(£1.259m) and community
housing funding (£976k)

HAMPSHIRE COUNTY COUNCIL

Responsible for education, children and adults services, highways

78 elected members, 10 members representing the New Forest area 4 NFDC Members

NEW FOREST DISTRICT COUNCIL

Responsible for planning, housing, waste collection, tax and benefits, coast, health and leisure, environment and regulation

60 elected members

37 TOWN AND PARISH COUNCILS

Responsible for representing communities and delivering services and facilities, not provided by the county or district councils that meet local needs

320 elected members

52 NFDC Members NFALC attended by Chief Executive

6 precepts over £400,000 (total precept £5.5m)

Governance of the New Forest

NATIONAL PARK AUTHORITY

Responsible for ensuring that the national park is safeguarded for people to enjoy now and in the future

Partnerships

22 elected or appointed members

7 NFDC Members

Economic

Partnership

Partnership

for Urban

South

Hampshire

THE COURT OF VERDERERS

Responsible for managing the traditional activity of communing (the right for landowners to let their ponies, donkeys, cattle, pigs or sheep run free)

10 elected or appointed verderers

1 NFDC Member

FORESTRY COMMISSION

Responsible for looking after nearly half of the new forest national park area including its trees, landscapes and the natural environment

Project Integra

(waste)

Hampshire & Isle

of Wight local

authorities

Hampshire

Alliance Rural

Housing

CAB

Hampshire Brockenhurst **County Council** CCG **New Forest** & Totton Hampshire **Business** College Fire & Rescue Safer **Partnership New Forest** Go New **Board SMEs Partnership** Hampshire **Forest** Constabulary HCC **Enterprise New Forest District Council** M3 Local Working with **Economic** others to **Partnership** achieve more Solent Local Economic

Forestry Commission

New Forest Leadership Group

Hampshire County Council

Natural National Park Authority

& Community
Services
Community
First

Supporting

families

Safeguarding

children

Health &

Wellbeing

Key performance measures

